

Jyoti Resins and Adhesives Ltd

Q3FY22 Investor Presentation



This document has been prepared for information purposes only and is not an offer or invitation or recommendation to buy or sell any securities of Jyoti Resins and Adhesives Ltd. ("Euro7000" or "Company"), nor shall part, or all, of this document form the basis of, or be relied on in connection with, any contract or investment decision in relation to any securities of the Company.

This document is strictly confidential and may not be copied, published, distributed or transmitted to any person, in whole or in part, by any medium or in any form for any purpose. The information in this document is being provided by the Company and is subject to change without notice. The Company relies on information obtained from sources believed to be reliable but does not guarantee its accuracy or completeness.

This document contains statements about future events and expectations that are forward-looking statements. These statements typically contain words such as "expects" and "anticipates" and words of similar import. Any statement in this document that is not a statement of historical fact is a forward looking statement that involves known and unknown risks, uncertainties and other factors which may cause our actual results, performance or achievements to be materially different from any future results, performance or achievements. None of the future projections, expectations, estimates or prospects in this document should be taken as forecasts or promises nor should they be taken as implying any indication, assurance or guarantee that the assumptions on which such future projections, expectations, estimates or prospects have been prepared are correct or exhaustive or, in the case of the assumptions, fully stated in the document. The Company assumes no obligations to update the forward-looking statements contained herein to reflect actual results, changes in assumptions or changes in factors affecting these statements.

You acknowledge that you will be solely responsible for your own assessment of the market and the market position of the Company and that you will conduct your own analysis and be solely responsible for forming your own view of the potential future performance of the business of the Company.

CORE TOPICS





Investor Presentation



Company background





About Us

The company launched its brand "Euro 7000" in 2006, and is now the second largest (No 2) selling wood adhesive (white glue) brand in India in the retail segment.



Vision & Mission

To Acquire National Leadership Position in Wood Adhesives Field In Retail Segment.

To be India's most Preferable Adhesive Brand For The Carpenters , where Our End Users Can find The Best Solution For Gluing The Furniture.

We Believe To Continuously Create New Opportunities For Our Team Members To Do Growth In Our Strategic Business.

- JYOTI RESINS AND ADHESIVES LTD is a manufacturer of synthetic resin adhesives. The Company manufactures various types of wood adhesives (white glue) under the brand name of EURO 7000.
- The company launched its brand "Euro 7000" in 2006.
- The company has steadily increased its plant (at Santej, Ahmedabad) capacity to 1000 Tonnes per month, and is currently expanding its capacity by 50% to 1500 TPM to meet growing demand for its product.
- Euro 7000 has today grown exponentially and is now the second largest (No 2) selling wood adhesive (white glue) brand in India in the retail segment.
- The company's success so far in this business is an outcome of its strategic vision focus on delivering world class products and services to its customers.
- Today it services 12 states in India through 25 branches and 50 distributors, catering to 10,000 retailers and 3 lac carpenters across India. A 300 strong sales force plays a key role in this process.

Our Journey





area 8000 square yard

Investor Presentation

6

Our Network today



EURO

XTRA





Investor Presentation



Manufacturing & operations

Manufacturing Plant

Our manufacturing plant at Santej, Ahmedabad, Gujarat is currently a 1500 TPM manufacturing facility and is being expanded to 2000 TPM by Q1FY23

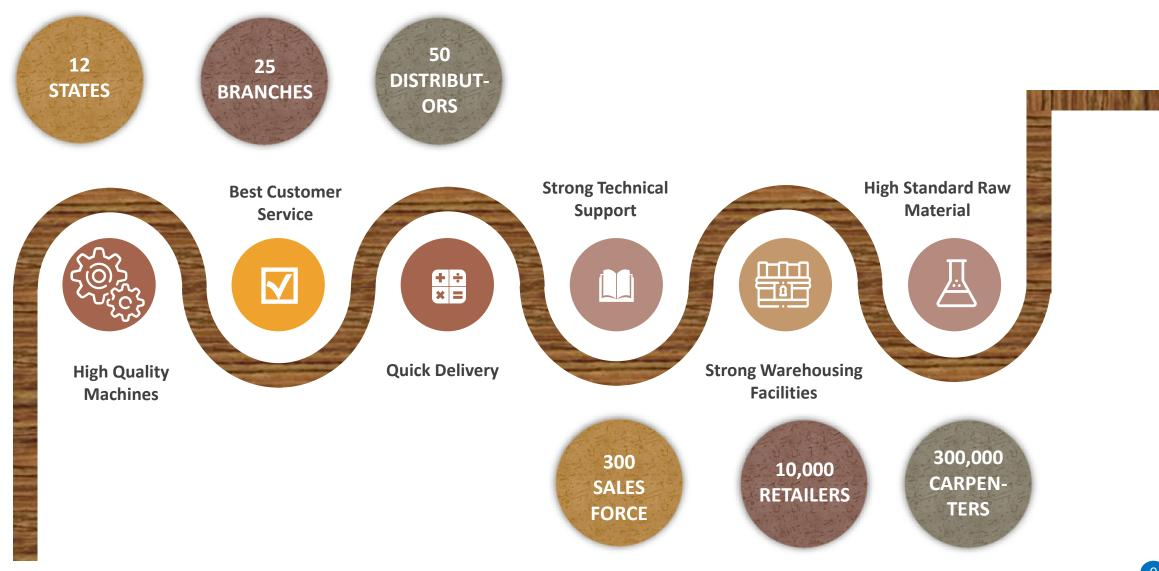
Administrative Offices

Our corporate office is at Ahmedabad, Gujarat. We also have a Head Office in Mumbai. Other than this we have 25 branch offices & warehouses across key cities & states.



Our strength & commitment







Jagdish N Patel

Chairman and Managing Director

Mr Jagdish N Patel is the first generation entrepreneur and started this company in 1994 eyeing the huge opportunity he saw in the market for organized players in adhesives. With his financial prowess and effective team management capabilities, he built the strong foundation on which Euro7000 stand today.





Management Team



Utkarsh J Patel

Executive Director

In 2005, Mr. Utkarsh Patel, Executive Director, joined the business, after completing his Chemical Engineering and Management courses in the field of Marketing and International Business Management.

He is currently driving the business on all fronts and has been instrumental in the operational turnaround of the business, with a vision to be the next big participant in the adhesives industry in India.



Business Model & Our Edge

Business Model

01

02

03

The company imports raw materials from several countries. The raw materials are then processed and white glue is manufactured in their plant at Santej. The finished product is then packaged into different sizes starting from 500 gm upto 60 kgs. The products are then sold through a mix of Distributors and Consignee & Sales Agents into the retail market (sold to dealers). SYNTHETIC WOOD ADHESIVE

Business

Mode

At a team level, the company has zonal managers, area managers, sales executives and business development executives. The whole chain works cohesively towards the visibility, promotions, training of carpenters, use and applications, resolving customer issues, sales orders and processing, and other related activities.

The company also has an efficient carpenter reward model system which is a loyalty program for carpenters. On every bucket / drums purchased by carpenters, their receive certain amount of points, which are then recorded by downloading and logging into the app designed by the company. Post a certain threshold, the carpenters can then redeem these points in return for gifts in several forms / modes of awards.

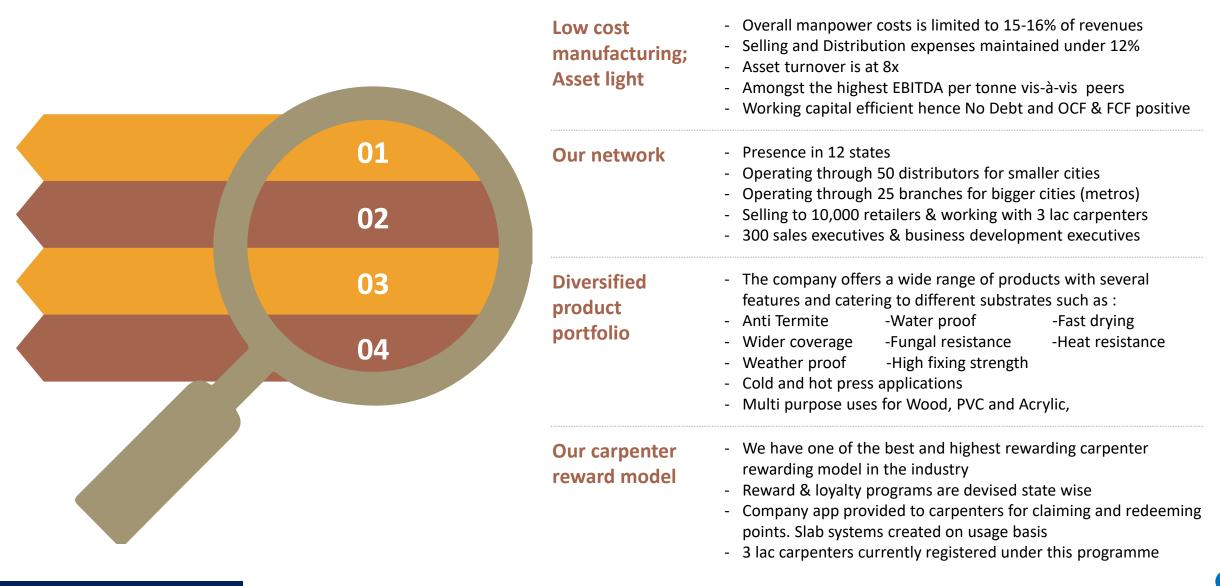
 The company has a well established and customised ERP software, which integrates its sales, purchases, distributor and consignee agent ordering, billing inventory, receivables as well as the carpenter loyalty programme.

Investor Presentation

04

Our competitive edge







Q3FY22 Performance Highlights

Performance Snapshot



51 Gro Rev 178 Grov EB

.8%	13.52%				
wth in	EBITDA				
renue	Margin				
8.7%	35.2%				
wth in	Growth in				
ITDA	Net Profit				

In 9MFY22 the company has crossed full year FY21 performance on all thresholds of Revenue, EBITDA and Net Profit.

Hardening of raw material prices due to supply disruptions and sharp increase in freight rates led to compression in Gross Margins.

9% Price increase taken in Jan 2022 will help reduce impact of raw material price increase.

Capacity expansion from 1000 TPM to 1500 TPM completed during the quarter and plans taken up to expand further to 2000 TPM.

Company continues to be debt free.

Company has forayed into Assam, being a new state for their products and has appointed a large distributor for the same.

Quarterly Financial highlights



	Q3FY22	Q2FY22	Q3FY21	ΥοΥ%	9MFY22	9MFY21	ΥοΥ%
Net Sales	488.6	486.2	322.0	51.8	1,244.9	654.0	90.4
Expenditure	422.5	430.0	298.3	41.7	1,082.9	576.2	88.0
EBITDA	66.1	56.2	23.7	178.7	162.0	77.8	108.2
EBITDA Margin (%)	13.52	11.57	7.36	616.08	13.01	11.90	1.12
Other Income	4.5	4.1	24.1	- 81.3	16.8	47.6	- 64.8
Depreciation	1.6	1.9	1.5	6.2	5.2	4.7	10.9
Interest	0.1	0.0	0.1	- 25.0	0.2	0.4	- 51.7
PBT (excl. extra ordinary)	68.9	58.4	46.2	49.2	173.4	120.4	44.1
Тах	20.0	15.0	10.0	100.0	45.0	25.0	80.0
PAT (excl. extra ordinary)	48.9	43.4	36.2	35.2	128.4	95.4	34.7
PAT Margin (%)	10.00	8.92	11.23	- 122.64	10.32	14.58	- 4.27
Extra Ordinary items	-	0	2.9	-	-	-	-
Reported PAT	48.9	43.4	39.0	25.3	128.4	95.4	34.7
EPS (excl extra ordinary)	12.22	10.85	9.04	35.18	32.10	23.84	34.65
Reported EPS	12.22	10.85	9.75	-	32.10	23.84	-



Way Forward



Way forward



ENHANCE PRODUCTION CAPACITY FURTHER

Owing to sharp demand and growth in our products, we have undertaken the process to increase our production capacity further from 1500 TPM to 2000 TPM. Company is also planning to setup a warehouse for enhancing storage of raw materials and finished goods.

EXPAND DISTRIBUTION NETWORK AND OUR BRANCHES

We are looking to expand our reach in a few more states as well as increase our penetration in existing states with increase in branches and distributors. During the quarter company has forayed into Assam.

GROWTH OVER NEXT 3-5 YEARS

Over the last 10 years, we have grown at CAGR of 38%,43%,55% on Revenue, Ebitda, PAT. We are targeting a growth of +25-30% CAGR over the next 3-5 years.

RETURN RATIOS; DEBT FREE; IMPROVE WORKING CAPITAL EFFICIENCY

Continue to maintain +25 – 30% average ROE and ROCE.

Stay debt free and generate positive operating cash flows and free cash flows.

Foray into new states & increase margins in established states.









Annual Performance Highlights



+75% Return on Capital Employed for FY21 **2nd Largest brand in India** 2nd largest selling Wood Adhesive brand in India (retail segment)

Debt Free Continues to be Net Debt negative since FY18

Dividend

30% Dividend declared in FY21

Revenue crossed important milestone of Rs 100 cr in FY21 Consistent growth in Operating & Net Profits & Margin. Both have increased by 4x in last three years Net worth increased by 70% YoY

Promoter holding increased to 49.60% in Dec 2021 vs 48.98% as on 31 Mar 2021

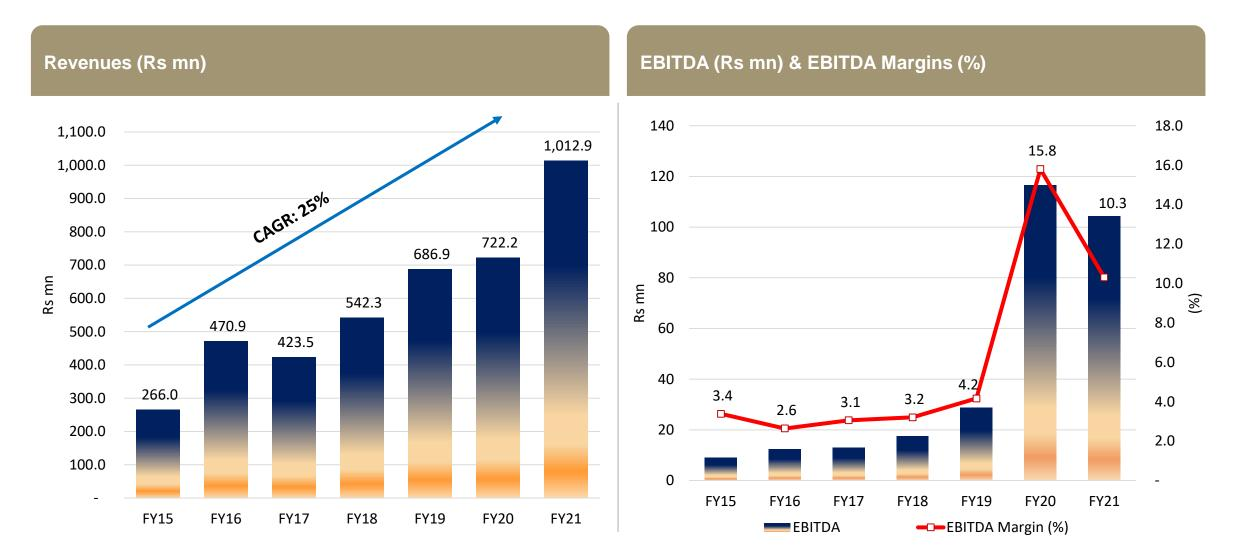
Annual Income Statement



	Q2FY22	Q1FY22	Q2FY21	ΥοΥ%	H1FY22	H1FY21	ΥοΥ%
Net Sales	423.5	542.3	686.9	735.4	1012.9	423.5	542.3
Expenditure	410.6	525.0	658.3	618.9	908.6	410.6	525.0
EBITDA	12.9	17.4	28.6	116.5	104.4	12.9	17.4
EBITDA Margin (%)	3.1%	3.2%	4.2%	15.8%	10.3%	3.1%	3.2%
Other Income	0.2	0.1	5.3	13.5	46.3	0.2	0.1
Depreciation	0.8	1.1	2.5	4.8	6.2	0.8	1.1
Interest	6.0	1.4	0.2	0.7	0.7	6.0	1.4
PBT (excl. extra ordinary)	6.3	15.0	31.2	124.6	143.8	6.3	15.0
Тах	1.9	4.4	8.7	30.4	40.1	1.9	4.4
PAT (excl. extra ordinary)	4.4	10.6	22.5	94.2	103.7	4.4	10.6
PAT Margin (%)	1.0	1.9	3.3	12.81	10.24	1.0	1.9
Extra Ordinary items	-	-	-	-13.2	17.9	-	-
Reported PAT	4.4	10.6	22.5	81.0	121.7	4.4	10.6
EPS (excl extra ordinary)	1.0	2.6	5.5	23.55	25.94	1.0	2.6
Reported EPS	1.0	2.6	5.5	20.25	30.41	1.0	2.6

Financial highlights (1/3)

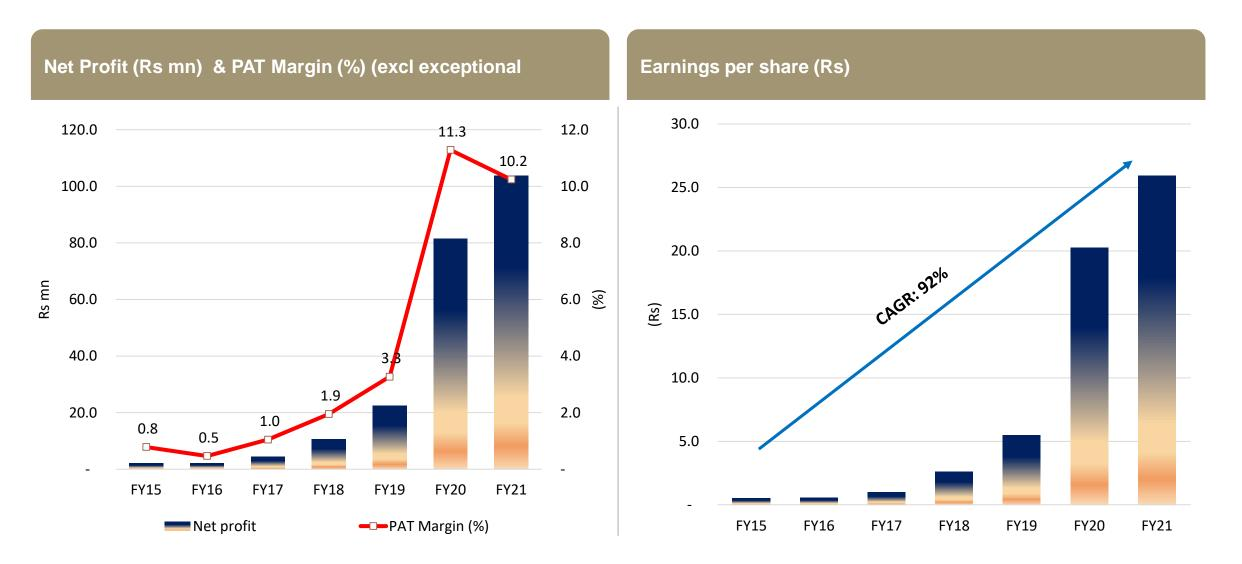




Investor Presentation

Financial highlights (3/3)





Financial highlights (2/3)



250

200

150

100

50

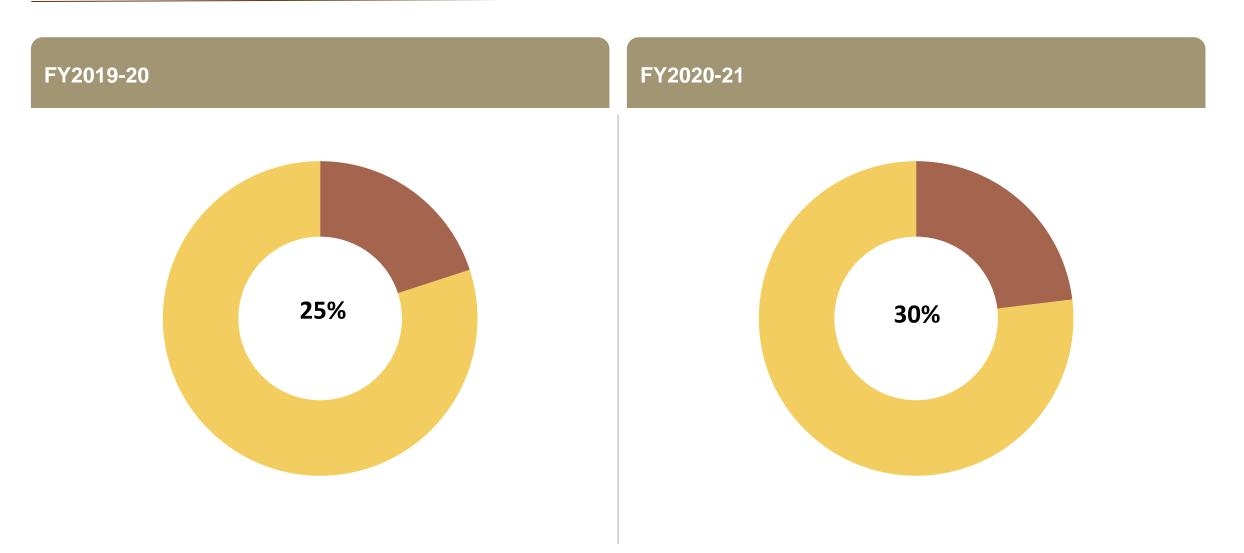
0

Networth (Rs mn) & ROCE (%) Net Debt (Rs mn) and Interest Coverage (x) 300.0 100.0 0.6 93.9 232.0 0.5 90.0 0.5 250.0 75.2 80.0 0.4 70.0 160.1 0.4 200.0 60.0 Rs mn 463 50.0 🛞 0.3 150.0 40.0 31.6 0.2 100.0 27.7 26.2 30.0 44 20.0 14.1 0.1 50.0 0.1 0.0 10.0 0.1 1.6 1.4 FY17 FY15 FY16 FY18 FY19 FY20 FY21 FY15 **FY16** FY17 FY18 FY19 FY20 FY21 Networth -D-Net Debt-Equity Ratio -D-Interest Coverage

Investor Presentation

Dividend History





Dividend Paid (% of face value Rs 10)



Product Portfolio



Diversified Product Portfolio





Investor Presentation

*click on product to see video for use and application

New Product Launches (last 6 months)





THREE BENEFITS IN ONE

- Fast Drying Adhesive with 2-3 hours handling strength
- Waterproof adhesive
- Anti termite formula

COLD PRESS EXPERT

- Suitable for cold press
- Economy grade with extra strength
- Use for furniture industry
- Packing: 50 kgs drum



HOT PRESS EXPERT

- Suitable for Hot & Cold Press
- D2+ Formula
- Fast Drying
- Powerful strength
- Packing : 50 kgs drum pack

D2+ Grade Adhesive with Fast Drying Formula

Applications







USAGE OF OUR PRODUCT




PAKKA JOD, HAMESHA









Mumbai


Contractor meet – Ahmd, Rajkot, Baroda - 2020

Investor Presentation

Sponsoring festivals and events

Connecting users & dealers digitally









Scan barcode & collect Loyalty Points

Like, Share & Follow our facebook page

Investor Presentation

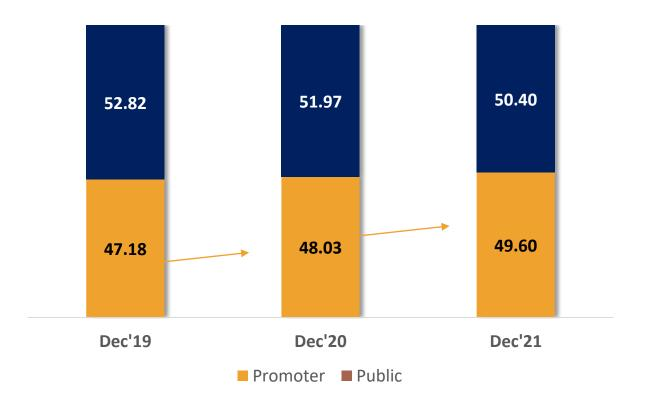


Shareholding Pattern





Shareholding pattern (%)



Thank You

FOR FURTHER INFORMATION PLEASE CONTACT



JYOTI RESINS & ADHESIVES LTD

Email: info@euro7000.com Website: www.euro7000.com



KAPTIFY Consulting Strategy & Investor Relation Advisory | Consulting Email: <u>contact@kaptify.in</u> Tel: +91 8452886099 Website: www.kaptify.in